

# **LEAD FREE**\*

# Series LF850

# Lead Free\* Double Check Valve Assemblies

Size: 1/2" - 2" (15mm - 50mm)\*\*

The FEBCO Series LF850 Double Check Valve Assemblies are designed for non-health hazard applications. The LF850S features Lead Free\* construction to comply with Lead Free\* installation requirements. End Connections – NPT ANSI / ASME B1.20.1. The Lead Free\* Double Check Valve Assemblies shall comply with state codes and standards, where applicable, requiring reduced lead content.

# Pressure - Temperature

Max. Working Pressure: 175psi (12.1 bar) Hydrostatic Test Pressure: 350psi (24.1 bar)

Temperature Range: 32°F to 140°F (0°C to 60°C)



Valve Body: Lead Free\* cast copper silicon alloy

Elastomers: Silicone
Springs: Stainless Steel

### **Models**

- LF850 Standard Assembly with Ball Valves
- LF850U Standard Assembly with Union Ball Valves

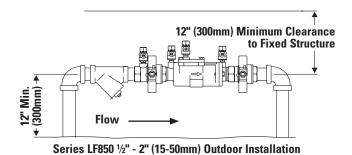
## Approvals – Standards

- ANSI/AWWA Conformance (C510-92)
- Approved by the Foundation for Cross-Connection Control and Hydraulic Research at the University of Southern California.



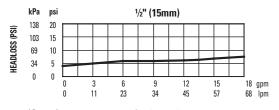



# **Typical Installation**

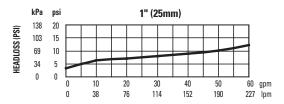


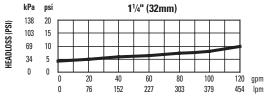
Series LF850

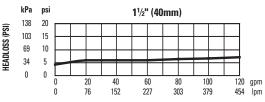
## Capacity








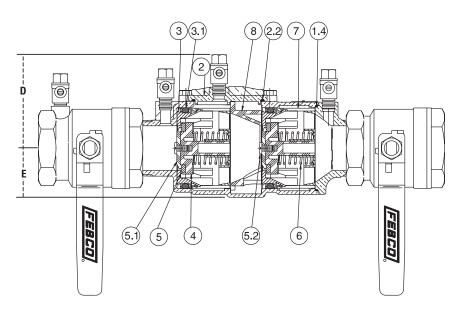


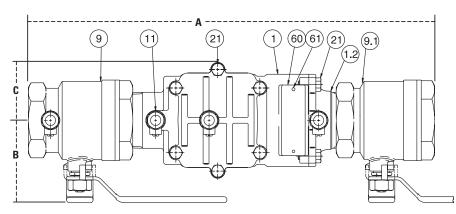




Job Name	Contractor
Job Location	Approval
Engineer	Contractor's P.O. No.
Approval	Representative

FEBCO product specifications in U.S. customary units and metric are approximate and are provided for reference only. For precise measurements, please contact FEBCO. FEBCO reserves the right to change or modify product design, construction, specifications, or materials without prior notice and without incurring any obligation to make such changes and modifications on FEBCO products previously or subsequently sold.





# **Dimensions and Weights**

Size: 1/2" - 2" (15 - 50mm)

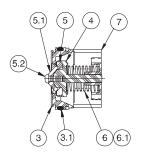
SIZE	(DN)	DN) DIMENSIONS									WEIGHT		
		А		В		С		D		E			
in.	mm	in.	mm	in.	mm	in.	mm	in.	mm	in.	mm	lbs.	kgs.
1/2	15	10	254	11/2	38	1½	38	31//8	79	11/4	32	4.2	1.9
3/4	20	10¾	273	11/2	38	1½	38	31//8	79	11/4	32	4.4	2.0
1	25	12½	318	111//8	48	15//8	41	3%	86	11/2	38	6.8	3.1
11/4	32	157/8	403	3	76	21/2	64	41/4	108	21/4	57	15.8	7.2
1½	40	16%	416	3	76	2½	64	41/4	108	21/4	57	16.2	7.4
2	50	17%	450	31/2	89	21/2	64	41/4	108	21/4	57	21.1	9.6

**Note:** Dimensions are nominal. Allowances must be made for normal manufacturing tolerances.

Noryl® is a registered trademark of SABIC Innovative Plastics™.



#### **Check Assembly**







<sup>\*</sup>The wetted surface of this product contacted by consumable water contains less than 0.25% of lead by weight.

<sup>\*\*</sup>Metric Dimensions are nominal pipe diameter. This product is produced with NPT threaded end connections.